LICENSE RENEWAL INSTRUCTIONS

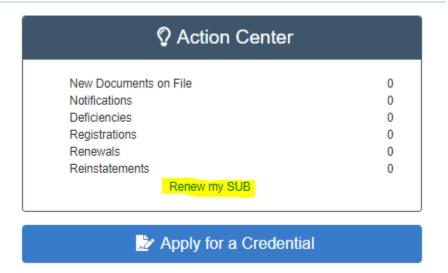
Substitute (SUB)
Paraprofessional (ELS-PARA)

Your Illinois educator license must be renewed and registered by June 30, 2023. You may log in to your Educator Licensure Information System (ELIS) account to renew your license beginning April 1, 2023.

Follow the steps listed below to renew and register your substitute teaching or paraprofessional license. Failure to renew and register the license by June 30, 2023, will cause it to be changed to an Invalid status.

You can still renew the license at any time. However, if you renew and register your substitute teaching or paraprofessional license after June 30, you will be placed in a new license cycle.

- 1. Log in to your ELIS account.
- 2. Click on "Renewals" in the Action Center.

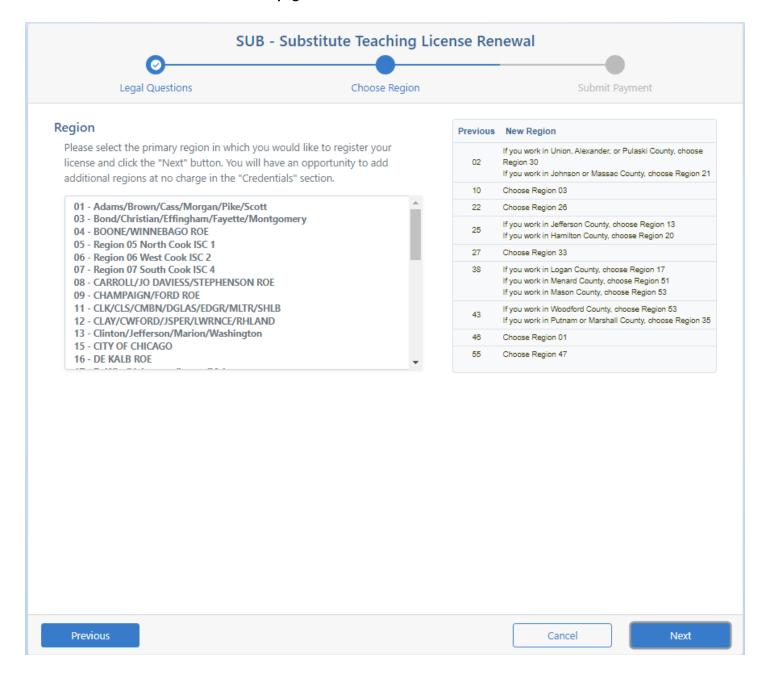


3. ELIS will lead you through the renewal steps, which include answering legal background questions.

				substitute Teaching License Renewal		
	Legal Q	uestions	Choose Region	Submit Payment		
ase answ	er the follow	ing required questions of t	ne Criminal History Disclosure Statement.			
Yes	No	Has your license or certific other state?	ate (teaching, administrative, school support, etc.) ever beer	n formally denied, suspended, or revoked in Illinois or an		
Yes	No	any other state? (You are	you ever been convicted of a felony in Illinois or any other state, or are you subject to pending criminal charges for a felony in Illinois or her state? (You are not obligated to disclose sealed and expunged records of a conviction or an arrest. If unsure, you may seek legal counsel tact ISBE for further information. Failure to accurately disclose this information may result in application denial or licensure sanction.)			
Yes	No	Have you ever been convicted of any sex, narcotic, or drug offense in Illinois or any other state, or are you subject to pending criminal charges for any sex, narcotics, or drug offense (whether felony or misdemeanor) in Illinois or any other state? (You are not obligated to disclose sealed and expunged records of a conviction or an arrest. If unsure, you may seek legal counsel or contact ISBE for further information. Failure to accurately disclose this information may result in application denial or licensure sanction.)				
Yes	No	Have you failed to (a)file an Illinois tax return, (b)pay the interest, penalty, or tax shown on an Illinois filed return, or (c)pay any final assessment of interest, penalty, or tax as required by law and administered by the Illinois Department of Revenue which was not subsequently resolved to the Department's satisfaction?				
Yes	No	Have you ever been indicated as a perpetrator of child abuse or neglect by a state agency responsible for child welfare? (Note: You must answer "Yes" to this question even if the report was removed from the State Central register due to expiration of the retention period, but you may answer "No" to this question if the finding was reversed on appeal.)				
Yes	No	Are you currently more th	an 30 days delinquent in complying with a child support ord	ler?		
		correct. I understand that may subject me to discipli	O days delinquent in complying with a child support order. I certify u failure to respond to this question may result in disciplinary action a nary action and contempt of court. han 30 days delinquent in complying with a child support order.			
Yes	No	I certify, under penalty of in every respect.	f loss of my right to teach or work in the schools of Illino	ois, the answers to these questions are true and corre		

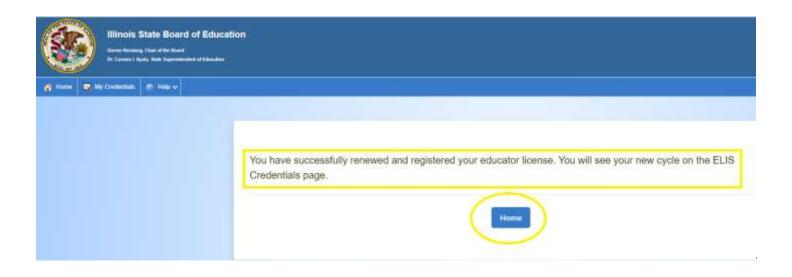
4. Select the appropriate region.

Click "Next" at the bottom of the page.



- 5. Answer "YES" to the Professional Development Disclosure Statement questions. Subs and paras do not require professional development and you will NOT be asked to submit documentation to ISBE.
- 6. Enter a credit/debit card to pay the applicable registration and handling fees.
 - Registration fees are:
 - o \$10 per year for subs (i.e., \$50 per five-year cycle for a sub).
 - \$5 per year for paras (i.e., \$25 per five-year cycle for a para).

7. Click "Home" to take you back to your ELIS homepage.



- ➤ Please visit the <u>ISBE License Renewal webpage</u> for additional information regarding specific renewal requirements.
- Please refer to the <u>ISBE Licensure Message Center webpage</u> to contact your Regional Office of Education if you encounter a problem or have additional questions about renewal or registration.